

<u>Contents</u>

| Multiboard | 04 |
|---------------------------------|----|
| Ready to Tile Over Shower Bases | 07 |
| Fillets | 10 |
| Shower Hobs | |
| Shower Niches & Footrest | 12 |
| Drains | |
| Flanges | 15 |
| Adhesive | 15 |

Affiliations and Accreditations

We are proud to be affiliated with or accredited by these brands










Multiboard



40% of underfloor heating gets lost through concrete floors.

Marmox insulation boards are thin sheet boards designed to insulate the floor surface of new or existing buildings, saving up to 50% of the heat lost with conventional underfloor heating. This will significantly improve heat up time and greatly reduce running costs. When used over a wooden floor, Marmox also acts as a tile backer and will not absorb moisture when used in bathrooms or wet areas.



Multiboard

Features

- Energy saving / Energy efficient
- Acts as a thermal barrier and significantly reduces heat loss to the substrate
- Easy to work with and install into new and existing building projects
 - Over concrete using a flexible tile adhesive, similar to installing large tiles
 - Over timber with glue and screw gun
- Removes the need for tile and slate underlay, provided the sub-floor is structurally sound and level
- Completely water resistant and will not absorb moisture, making it ideal for bathrooms and wetrooms
- Acts as an excellent acoustic barrier
- Reduces foot fall noise on concrete floors



Polymer enhanced cement Fiber glass mesh XPS foam Fiber glass mesh Polymer enhanced cement

| Code | Thickness* (mm) | Dimensions (length x width) (mm) | Weight (kg/ board) | Density (kg/m) | Thickness of the foam (m) | R value (m.K/W) | Thermal transmittance (W/m ² x K) 100°C ambient temp difference | Number of insulation boards per box |
|-------|--------------------|--|--------------------------|-------------------|------------------------------------|--------------------|--|---|
| MCB6 | 6 | 600 x 1250 | 2.0 | 445 | 0.005 | 0.16 | 3.19 | 8 (6m²) |
| MCB10 | 10 | 600 x 1250 | 2.2 | 290 | 0.009 | 0.28 | 2.33 | 6 (4.5m ²) |
| MCB20 | 20 | 600 x 1250 | 2.5 | 170 | 0.019 | 0.59 | 1.40 | 5 (3.75m ²) |

*Insulation boards of thicknesses 30mm and 50mm are also available but have longer lead times.

Multiboard



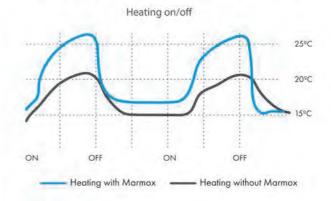
Technical Properties

(of the foam component)


| Density | 36kg/m ³ |
|---------------------------------|-------------------------|
| Thermal Conductivity | 0.027 watt/mK |
| Thermal Conductivity | (5 years) 0.032 watt/mK |
| Compressive Strength | 3.0 kg/cm²(300kN/m²) |
| Water Absorption (Immersion) | 0.2% by vol |
| Water Absorption (Capillary) | Nil |
| Coefficient of Linear Expansion | 30 x 10.6 |
| Flammability | B1 Class '0' |

Fix Marmox to concrete or wooden floors with the appropriate flexible tile adhesive (Classification C2). Simply lay your heating element on top of the Marmox boards and then tile directly over again using a flexible tile adhesive. Quick and easy to install, Marmox boards are a perfect solution for insulating and waterproofing in one operation.

The Benefits of Using Marmox in Your Home



Ready to Tile Over Shower Bases



Low-cost easy to install waterproof base used in the design of a wet room. Marmox ready-to-tile-over shower base is a preformed floor level panel that can be cut to fit the shower area. It is placed directly onto a concrete or wooden floor or it can be recessed. The Marmox shower base will help you create a fully waterproof shower area with total ease.




Ready to Tile Over Shower Bases

Features

- Available in a range of sizes to suit all shower layouts
- It can be easily cut to fit all designs and is perfect for existing timber and concrete floors
- Acoustically better than sand and cement
- Hygienic as there is no moisture build up
- Preformed (with appropriate falls)
- Lightweight
- Suitable for all waterproofing and tiles



CHANNEL - Trough Drain Traverse & Longitudinal



MXPST 1.0-1.0 TDTV

1200 x 1200 x 25 mm MXPST 1.2-1.2 TDTV




1000 x 1500 x 25 mm MXPST 1.0-1.5 TDTV



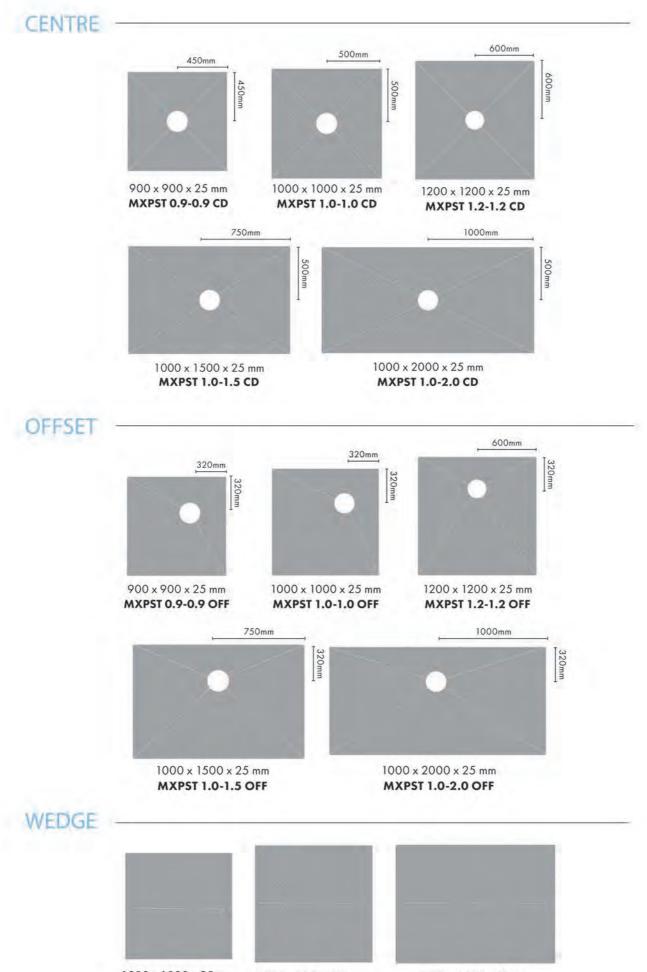
1000 x 2000 x 35 mm MXPST 1.0-2.0 TDTV



MXPST 1.0-1.5 TDLT



MXPST 1.0-2.0 TDLT




1000 x 1000 x 25 mm MXPSW 1.0-1.0

1200 x 1200 x 22 mm MXPSW 1.2-1.2 1200 x 1600 x 26 mm MXPSW 1.2-1.6

Fillets



Marmox fillets are extensions added or fitted to existing shower bases to increase their lengths/widths to the desired size. The seamless designs effortlessly unify with the shower bases without hampering the asthetics.



The following Side fillets can be used with the shower bases

Code: SIDE FILLET 2001000 Code: SIDE FILLET 2001500 Code: SIDE FILLET 2002000 Size: 200 (w) x 1000 (l) mm Size: 200 (w) x 1500 (l) mm Size: 200 (w) x 2000 (l) mm

Fall: 25mm to 15mm Fall: 25mm to 15mm Fall: 35mm to 15mm

Wedge fillets and packers can be used with Wedge shower bases

Wedge fillet Code: FILLET 1101200 Size: 1110 (w) x 1200 (l) mm Fall: 15mm to10mm **Packer** Code: PACKERS10 Size: 75 (w) X 200 (l) x 10 (d) mm

Shower Hobs



Marmox shower hobs are used to contain water within a shower enclosure.

Available in 2 sizes and 3 lengths 1100mm, 1600mm and 2100mm.


Note: Marmox shower hobs are not required for a level entry shower.



1100 x 65 x 65mm **MHOB 65-1100** 1600 x 65 x 65mm **MHOB 65-1600** 2100 x 65 x 65mm **MHOB 65-2100**

1100 x 50 x 35mmMHOB 503511001600 x 50 x 35mmMHOB 503516002100 x 50 x 35mmMHOB 50352100


Pre-fabricated Shower Niches & Footrest- Flat-packed



A Shower Niche is an elegant way to provide extra space for small shower items. The Marmox Shower Niche provides a low cost, easily installed and completely waterproof alternative for shower niche construction. Upgrade your bathroom shower area with an inexpensive and classy niche and/or footrest.




Pre-fabricated Shower Niches & Footrest (flat-packed)





Features

- Available in flat packs which can be easily assembled
- Made from an extruded polystyrene core coated on either side with a thin but robust layer of fibreglass reinforced polymer concrete
- Ready to waterproof and then tile
- Lightweight and easy to work with
- 12.5mm thick and fits wall cavities 86mm or deeper
- Can be used to form a recess for toiletries within showers and other wet areas
- Perfect for a DIY bathroom



MNVP 630330 630 x 330mm (External dimensions 655 x 355mm)



MNVP 330330 330 x 330mm (External dimensions 355 x 355mm)

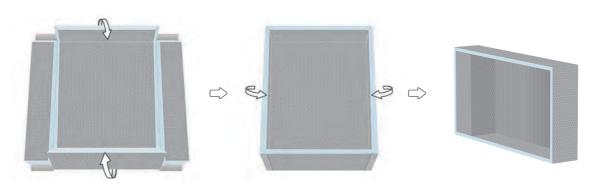


FOOTREST 180 x 120mm (External dimensions 205 x 145mm)

PACKER Included with the following niche sizes MNVP 930330 (2 PACKERS) MNVP 630330 (1 PACKER)



Easily Assembled



Warning - Do not use solvent based adhesives to assemble this product


Slimline Drains

The Marmox Slimline drains have been crafted from the highest quality stainless steel and to the finest detail creating a luxurious finish to any bathroom.

Features

- Outlet size 65mm
- Available in 2 styles Brushed Stainless and Mesh
- Superior fall/centre outlet
- Manufactured from maintenance-free high quality materials
- 316 grade stainless steel
- Easy removal for cleaning

Channel Drains









Brushed Stainless Slimline Drain 110 x 110 x 14mm ø65mm FD11XS65-SLB



Mesh Slimline Drain 110 x 110 x 14mm ø65mm **FD11XS65-SLM**



Brushed Stainless Solid Channel Drain 800 / 1000 / 1200 x 69 x 21mm ø45mm FDTB 800 SS / FDTB 1000 SS / FDTB 1200 SS

Mesh Channel Drain 800 / 1000 / 1200 / 1800 x 69 x 21mm ø45mm FDM 800 / FDM 1000 / FDM 1200 / FDM 1800

Tile Insert Channel Drain 800 / 1000 / 1200 x 69 x 21mm ø45mm 1800 x 69 x 25mm ø45mm FDT 800 / FDT 1000 / FDT 1200 / FDT 1800

Flanges

Standard Waste Flange

(For Tiled Shower Installation)

The Tranquillity Tile Flange acts as an extra seal between the drain and your bathroom tiles.

Back to Wall Flange

(To be used with wedged trays)

The Tranquillity new Back to Wall Flange allows a closer installation of your channel drain to the wall. It also acts as an extra seal between the drain and your bathroom tiles.



| Product Code | Description | Product Code | Description |
|--------------|-------------------|--------------|---------------------------|
| FLC80 | 80mm Tile flange | BFLC80 | 80mm Back to wall flange |
| FLC100 | 100mm Tile flange | BFLC100 | 100mm Back to wall flange |

TILE

ADHESIVI

Features

- PVC leak control flange suitable for all Tranquillity channel drains and point drains
- Available in 2 sizes
- Promotes adhesion to the waterproofing membrane

Premium Tile Adhesive

Lightweight high performance adhesive with high bond strength, high flexibility and suitable for use with Marmox Shower bases. Code : MPTA4

Features

- AS ISO 13007 CLASSIFICATION
- C2 Improved cementitious adhesive
- S2 Highly deformable (flexible)
- Extended open time (>30 minutes)
- Fast setting / drying

Washers & Screws

Made of zinc coated metal for strong and safe mechanical fixing with screws.

Code: WASHERS 20 pcs/bag (Screws included)





Marmox New Zealand Ltd

1 0800 627 669 F 09 820 7090 E info@marmox.co.nz W www.marmox.co.nz 483A Rosebank Road, Avondale, Auckland 1026 PO Box 19144, Avondale, Auckland 1746